



860.002

Bedienungsanleitung

Standascher, silber

Seite 3 bis 5

Instruction manual

Free-standing ashtray, silver

from page 7 to 9

Mode d'emploi

Cendrier sur pied, argenté

de page 11 à page 13











PRODUCT DESCRIPTION:

Name: • Free-standing ashtray, silver

Item number: • 860.002

Design: • Stainless steel casing

Dimensions: • W 240 x D 240 x H 870 mm

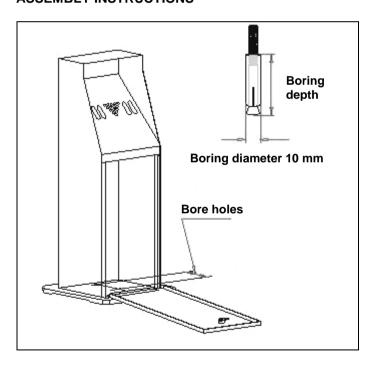
Weight: • 8,5 kg

Accessories: • 2 metal dowels, 2 screws,

2 washers, 2 nuts,

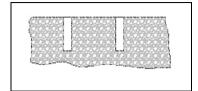
2 spring washers

ASSEMBLY INSTRUCTIONS

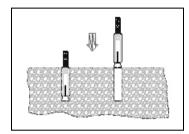


- 1. Select the position for the free-standing ashtray.
- 2. Open the ashtray and remove the ash container.

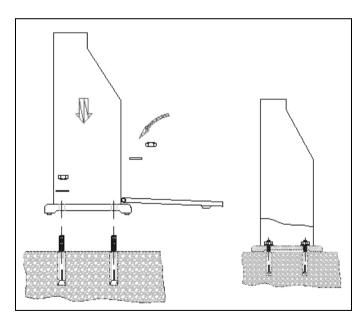
Bartscher



Mark the holes in the base plate on the selected position. Then drill 2 holes with a 10 mm stone drill.



 Stick the metal dowels with the attachment screws into the drilled holes in the ground as illustrated.



5. Put on the washers and place the free-standing ashtray precisely on the attachments screws of the metal dowels. Then attach the floor ashtray with the nuts and the spring washers.



EMPTYING AND CLEANING

- Remove contents from the ash compartment regularly.
- To empty the ash compartment, open the free-standing ashtray and pull out the ash compartment.
- Having emptied the contents, place the ash compartment back into the free-standing ashtray and lock back into position.

Bartscher GmbH Franz-Kleine-Str. 28 D-33154 Salzkotten Germany

phone: +49 (0) 5258 971-0 fax: +49 (0) 5258 971-120